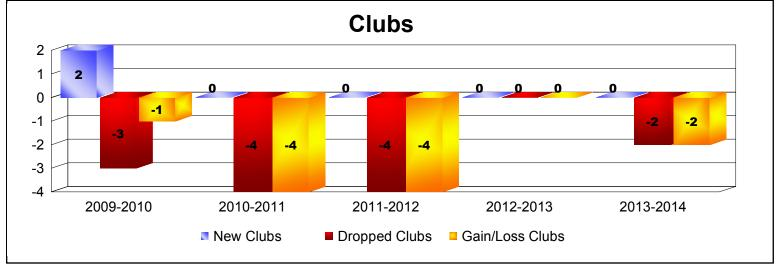
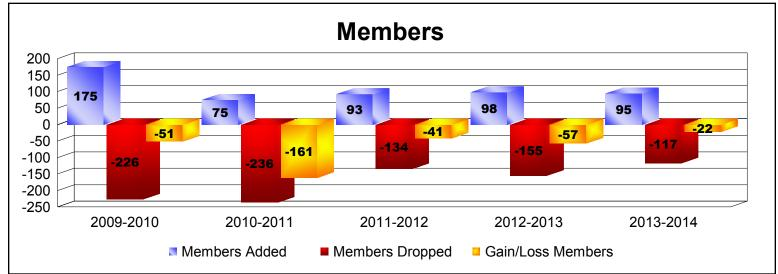
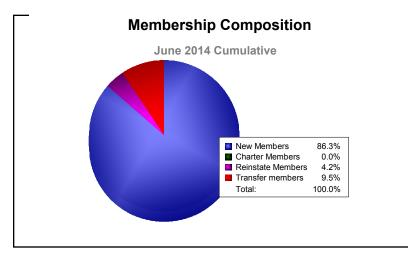
District 3 L

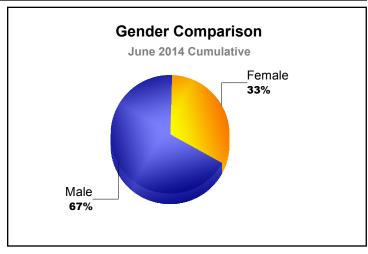
As of June 2014 Cumulative

Year	New Clubs	Dropped Clubs	Gain/ Loss Clubs	New Members	Charter Members	Reinstate Members	Transfer Members	Total Member Added	Total Members Dropped	Gain/ Loss Members
2009-2010	2	-3	-1	98	63	11	3	175	-226	-51
2010-2011	0	-4	-4	65	0	10	0	75	-236	-161
2011-2012	0	-4	-4	88	0	3	2	93	-134	-41
2012-2013	0	0	0	85	2	5	6	98	-155	-57
2013-2014	0	-2	-2	82	0	4	9	95	-117	-22
Average	0	-3	-2	84	13	7	4	107	-174	-66









MBR0065 Page 1 of 1 9/2/2014 12:31:54PM